











# City of Crystal River - Florida

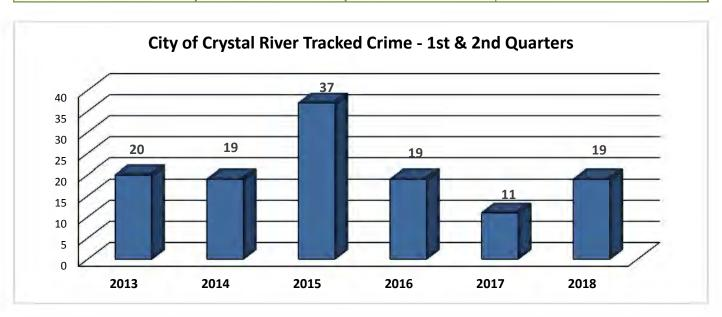
#### 2018 Second Quarter Law Enforcement Crime & Statistics Report

## **Tracked Crime Comparison 2<sup>nd</sup> Quarter**

OFFENSE	2nd Quarter 2017	2nd Quarter 2018	PERCENTAGE OF CHANGE
HOMICIDE	0	0	Static
ROBBERY	0	1	100% Increase
SEX OFFENSE	0	0	Static
RESIDENTIAL BURGLARY	0	0	Static
COMMERCIAL BURGLARY	0	0	Static
VEHICLE BURGLARY	5	5	Static
AUTO THEFT	0	3	300% Increase
TOTAL	5	9	80% Increase
Cases Cleared by Arrest	0	1	100% Increase

#### **Tracked Crime Comparison 1st 2 Quarters**

OFFENSE	2017	2018	PERCENTAGE OF CHANGE
HOMICIDE	0	0	Static
ROBBERY	0	2	200% Increase
SEX OFFENSE	0	0	Static
RESIDENTIAL BURGLARY	2	1	-50.00% Decrease
COMMERCIAL BURGLARY	2	2	Static
VEHICLE BURGLARY	7	8	14.29% Increase
AUTO THEFT	0	6	600% Increase
TOTAL	11	19	72.73% Increase



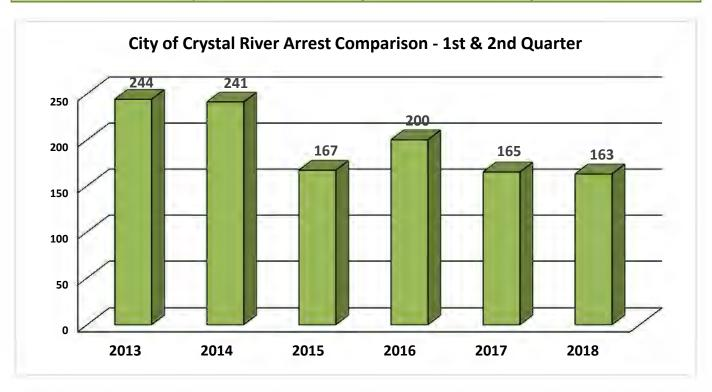
Data was drawn from the Citrus County Sheriff's Office CrimeTrack database and includes the following tracked crime statistics: Robbery, Homicide, Sex offenses, burglary to residences, vehicles, commercial businesses and auto theft.

#### Arrest Statistics Comparison – 2<sup>nd</sup> Quarter

ТҮРЕ	2017	2018	% of Change
ARRESTS	77	76	-1.30% Decrease

### <u>Arrest Statistics Comparison – 1<sup>st</sup> 2 Quarters</u>

ТҮРЕ	2017	2018	% of Change
ARRESTS	165	163	-1.21% Decrease



## **Drug Arrests City of Crystal River 2nd Quarter 2018**

Address	Charge	Description	Date
NE 1ST TER / NE 8TH			05/12/2018
AVE	893.13(6)(B)	Possession Cannabis (Less than 20 Grams)	20:21:22
			05/14/2018
16 NE 5TH ST	893.13(6)(B)	Possession Cannabis (Less than 20 Grams)	22:56:14
			05/15/2018
49 NW HWY 19	893.13(6)(B)	Possession Cannabis (Less than 20 Grams)	23:03:41
	1		06/05/2018
104 NE 1ST AVE	893.13(6)(A)	POSSESSION OF CONTROLLED SUBSTANCE	19:32:55
			06/05/2018
104 NE 1ST AVE	893.13(6)(B)	Possession Cannabis (Less than 20 Grams)	19:32:55
			06/20/2018
639 NE HWY 19	893.13(6)(B)	Possession Cannabis (Less than 20 Grams)	03:24:09

### Offense Reports & Calls for Service Comparison – 2<sup>nd</sup> Quarter

ТҮРЕ	2017	2018	% of Change
OFFENSE REPORTS	166	165	-0.60% Decrease
CALLS FOR SERVICE	174	177	1.72% Increase

### Offense Reports & Calls for Service Comparison – 1<sup>st</sup> 2 Quarters

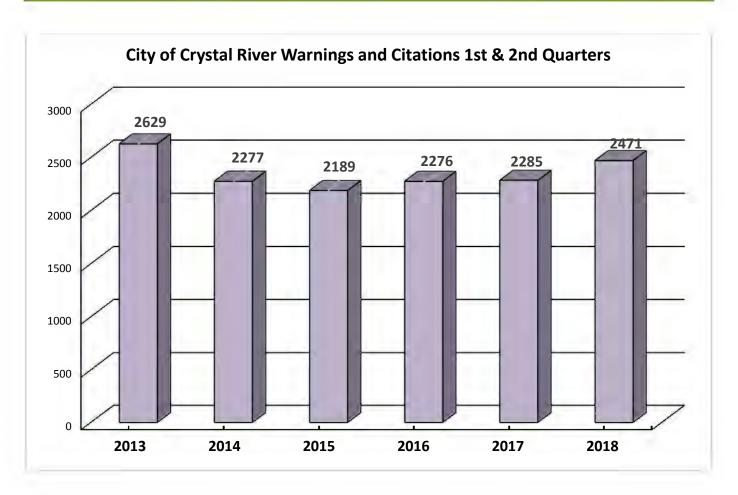
ТҮРЕ	2017	2018	% of Change
OFFENSE REPORTS	317	315	-0.63% Decrease
CALLS FOR SERVICE	324	331	2.78% Increase

### Warnings & Citations Comparison – 2<sup>nd</sup> Quarter

ТҮРЕ	2017	2018	% of Change
WARNINGS	495	1213	145.05% Increase
CITATIONS	100	211	111.00% Increase

### Warnings & Citations Comparison – 1st 2 Quarters

TYPE	2017	2018	% of Change
WARNINGS & CITATIONS	1802	2471	37.13 Increase

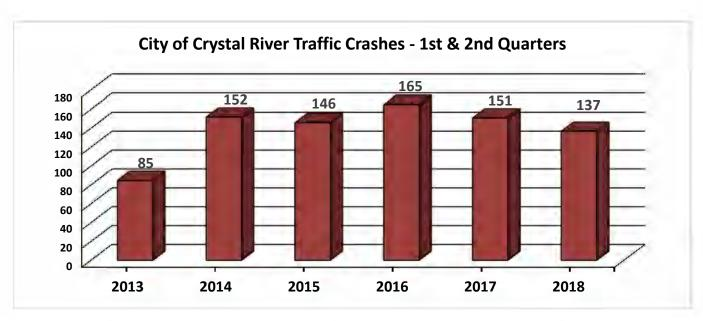


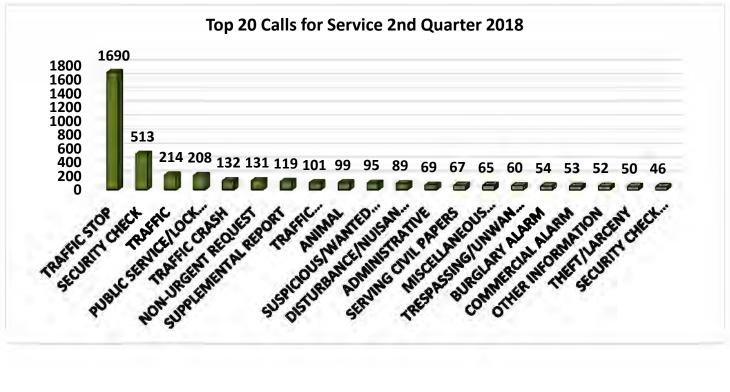
#### Traffic Crash Statistics Comparison – 2<sup>nd</sup> Quarter 2018

ТҮРЕ	2017	2018	% of Change
TRAFFIC CRASH	72	58	-19.44% Decrease

#### <u>Traffic Crash Statistics Comparison – 1<sup>st</sup> 2 Quarters</u>

ТҮРЕ	2017	2018	% of Change
TRAFFIC CRASH	150	137	-8.67% Decrease





# Calls for Service Processed by CAD (Computer Aided Dispatch) – 2nd Quarter 2018

ABANDONED VEHICLE	5
ABANDONMENT	1
ABDUCTION/KIDNAPPING	4
ABUSE/ABANDOMENT/NEGLECT	6
ABUSE/NEGLECT	5
ADMINISTRATIVE	69
ALARMS	6
ANIMAL	99
AOA	3
ASSAULT	10
ASSAULT/SEXUAL ASSAULT	8
ASSIST OTHER AGENCY	17
BOMB/SUSPICIOUS PACKAGE	1
BURGLARY	4
BURGLARY ALARM	54
COMM BURGLARY	3
COMMERCIAL ALARM	53
CONDUCT INVESTIGATION	34
CRASH NO INJURY	45
CRASH UNKNOWN INJURY	11
CRASH WITH INJURY	31
CRIMINAL MISCHIEF	2
CST RESPONSE	1
DAMAGE	6
DAMAGE/VANDALISM/MISCHIEF	9
DISTURBANCE	3
DISTURBANCE/NUISANCE	89
DOMESTIC DISTURBANCE	28
DRUGS	32
DUI	11
DUI/IMMPAIRED DRIVING	12
EVIDENCE	1
FAMILY VERBAL DISTURBANCE	5
FIRE	10
FIRE ALARM	26
FIRE ALARM COMM	2
FOLLOW-UP	15
FOUND PERSON	1
FOUND PROPERTY	12
FRAUD	3
FRAUD/FORGERY	10
HARASSMENT/STALKING	29
HAZARD	22

HIT & RUN NO INJURY	9
HIT & RUN UNK INJURY	2
INDECENCY/LEWDNESS	7
INFORMATION	1
ITEMS	1
LOST PROPERTY	9
MENTAL DISORDER	4
MENTAL DISORDER/BEHAVIOR	15
MISCELLANEOUS INCIDENT	65
MISCHIEF	5
MISSING PERSON	4
MISSING/RUNAWAY/FOUND	8
NOISE COMPLAINT	27
NON-URGENT REQUEST	131
NON-VIOLENT DISORDER	1
NUISANCE	10
OTHER	43
OTHER INFORMATION	52
PANIC/DURESS	9
PAST ASSAULT	2
PAST BURGLARY	2
PAST DAMAGE/VANDALISM	12
PAST DRUGS	1
PAST FRAUD	5
PAST HARASSMENT	3
PAST HIT & RUN	5
PAST MISCHIEF	1
PAST SUSP CIRCUMSTANCE	4
PAST SUSP VEHICLE	1
PAST THEFT	13
PAST THEFT FROM VEH	2
PAST THREAT	1
PAST VEHICLE THEFT	5
PAST VERBAL	1
PERSONAL ROBBERY	1
PHYSICAL DISTURBANCE	9
PUBLIC SERVICE	37
PUBLIC SERVICE/LOCK OUT	208
REFERRAL	1
RESD BURGLARY	2
RESIDENTIAL ALARM	12
ROAD RAGE	6
ROBBERY	3

SECURITY CHECK	513
SECURITY CHECK COMM	34
SECURITY CHECK COMMERCIAL	43
SECURITY CHECK DIRECTIVE	46
SECURITY CHECK RESIDENTIAL	13
SERVING CIVIL PAPERS	67
SERVING CIVIL PAPERS ENFORCEABLE	2
SEX OFFENDER CHECK	5
SEXUAL ASSAULT	3
SEXUAL OFFENDER CHECK	3
SHOTS FIRED	1
SHOTS HEARD	5
SUICIDAL/ATTEMPT/THREAT	8
SUICIDE THREAT	1
SUPPLEMENTAL REPORT	119
SUSPECT	3
SUSPECT DETAINED	1
SUSPICIOUS CIRCUMSTANCE	15
SUSPICIOUS PACKAGE	1
SUSPICIOUS PERSON	21
SUSPICIOUS VEHICLE	10
SUSPICIOUS/VEHICLE	16
SUSPICIOUS/WANTED PERSON	95
THEFT/LARCENY	50
THREATS	3
TRAFFIC	214
TRAFFIC CRASH	132
TRAFFIC DIRECTIVE	8
TRAFFIC STOP	1690
TRAFFIC VIOLATION/COMPLAINT	101
TRESPASSING (LARGE GROUP)	1
TRESPASSING/UNWANTED	60
TRESSPASSING (SMALL GROUP)	31
UNKNOWN 3RD PARTY	3
URGENT REQUEST	15
VEHICLE	1
VEHICLE BURGLARY	8
VEHICLE THEFT	1
VERBAL DISTURBANCE	36
VIOLATION	36
VIOLENT DISORDER	5
WANTED PERSON	7
WEAPONS INCIDENT	3
WEAPONS/FIREARMS	4
Grand Total	4972

Created by: Heidi Lasher Intelligence Analysis S

6

### City of Crystal River 2<sup>nd</sup> Quarter 2018 Traffic Citation Detail

Uniform Traffic Citation Charge Description	2 <sup>nd</sup> Quarter
Careless Driving	12
Exceed Speed Set in School Zone During Indicated Periods	10
Exceed Posted Zone Speed (Municipal Street)	8
Violation Of Official Traffic Control Device	7
Expired Tag/Registration less than 6 Months	6
Regulated Speed by the State	4
Backing Improper	3
Driving While License Suspended or Revoked (Knowingly- 1st Offense)	2
Failure to Stop at Stop Sign and Yield to R-O-W	2
Open Container in Vehicle Being Operated	2
Operate Motor Vehicle Without using the Safety Belt	2
Vehicle Turn Left in Front of Approaching Traffic	2
Bicycle Regulations	2
Expired Tag or Motor Vehicle Registration over 6 Months First Offense	2
Fail to Use Due Care - Unlawful Speed (Hazardous Conditions)	2
Violate Restrictions on License - Special Mechanical Control	1
Proper Endorsement not on Drivers License	1
Driving While License Suspended or Revoked (Unknowing)	1
Attach Tag to Vehicle not Assigned to it	1
Stop, Stand, or Park a Vehicle in Prohibited Places	1
Fail to Yield While Approach Intersection to Other Vehicle	1
Driving While License Suspended or Revoked - Knowingly	1
Failure to appropriately Reduce Speed for Hazards	1
Driving While License Suspended or Revoked (Habitual Traffic Offender)	1
Expired Driver's License (more than 4 months)	1
Fail to Replace License within 10 Days of Legal Name Change	1
Headlamps on Motor Vehicles	1
Fail to Stop or Fleeing LEO After Ordered to Stop	1
Leave Scene/Fail To Remain At Crash With Property Damage	1
Violate Restrictions on License - Time/Purpose of Use	1
No proof of insurance	1
No Tag or Validation Sticker on Vehicle	1
Fail to Yield Right of Way While Turning at Traffic Light	1.
Grand Total	84

Data was drawn from the Citrus County Sheriff's Office CrimetrackII, PSnet and Aegis records management databases. The following reports were used; SQL Report Server Link (reports 1-9), CrimetrackII Crystal River Quarterly Report Query & PSnet Inquiry using the time frames of April through June for the years of 2012 & 2013, and Aegis Data Analysis & Mapping reports: Crystal River Quarterly Citation & Warnings; Crystal River Quarterly Arrest Excel Report.

8/1/2018